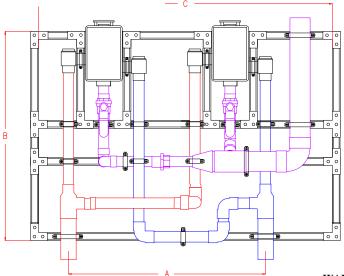


### MODEL NV-200-LF-2PS DIGITAL TEMPERATURE CONTROL STATION



APPROXIMATE DIMENSIONS
A = 40" B = 42" C = 60"
\*Image not to scale\*



**WARNING:** This product can expose you to chemicals including lead, which is known to the State of California to cause cancer. For more information, go to <a href="https://www.P65Warnings.Ca.gov">www.P65Warnings.Ca.gov</a>

- Digital Mixing Valve with 2" inlet checkstop valves, 2" Outlet with ball valve and integral RTD Sensor per valve
- Manifold Assembly with 3" inlets, 4" outlet,
- .25 GPM\*\* (0.95 L/min) minimum flow capacity per valve
- Maximum operating pressure: 125 PSIG (860KPA)
- Controls water temperature to ± 2°F in accordance with ASSE 1017
- Controls water temperature to  $\pm$  2°F at the NV-200-LF during times of low/no system demand
- Automatic Hot/ Cold Water shutoff upon cold/ hot water inlet supply failure
- User programmable for on-site configuration, high-temperature sanitization mode, and high/low temperature alarm
- · User adjustable settings at the controller or remotely through a Building Automation System/ Building Management System
- Six standard BMS Protocol Languages on-board communication
- · Cloud based data logging and monitoring capabilities
- User programmable set point range between 65°F and 180°F
- Displays outlet temperature
- UL Listed 120V plug in power supply with 6' cord (1 per valve)
  - Option for Backup Uninterruptable Power Supply in the event of primary power loss w/ approx. two hours run time

Factory assembled and tested

Individual valve assemblies are compliant with Low-Lead requirements of wetted surface area containing less than 0.25% lead by weight. All other fittings and components, the sum total of which comprise the wetted surface of this product contains less than one quarter of one percent of lead by weight.

\*\*NOTE: The valve will maintain temperature with 0.25 GPM flow from the domestic hot water loop when properly installed near the hot water source with a continuously operating recirculation pump.

See Page 3 for Piping Method Detail & Flow Capacity Chart, Page 4 for Options

Engineer's Approval	Job #
	Arch/Eng.
	Contractor

Note: The models shown represent Leonard Products which are believed to be equivalent in type and function to items specified. Leonard Valve Company is not responsible for errors or omissions due to differences in interpretations of information provided.

NOTE: Flow rates will vary depending on existing field conditions. Leonard Valve Company always recommends using CASPAK® sizing software for proper valve sizing and model number applications.

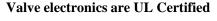
**CAUTION!** All thermostatic water mixing valves have limitations. They will NOT provide the desired accuracy outside of their flow capacity range. Consult the Flow Capacity Chart and DO NOT OVERSIZE. Minimum flow must be no less than as indicated.

Product is non-cancellable and non-returnable from date from order with factory. Signed submittal required with purchase order.

Individual valve assemblies are ASSE 1017 Certified



Individual valve assemblies are cUPC Certified





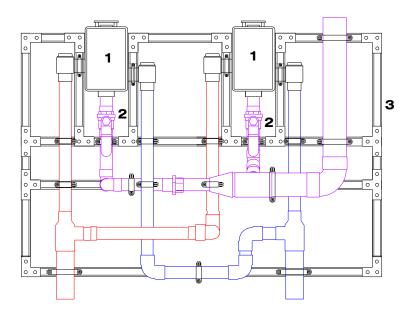
1360 Elmwood Avenue, Cranston, RI 02910 USA Phone: 401.461.1200 Fax: 401.941.5310

Email: info@leonardvalve.com

Web Site: http://www.leonardvalve.com

## LEONARD MODEL NV-200-LF-2PS DIGITAL TEMPERATURE CONTROL STATION

\*Image not to scale\*



- 1. NUCLEUS VALVE AND CONTROLS
- 2. 2" FULL PORT BALL VALVE
- 3. STRUT

### **NUCLEUS VALVE CONTROL BOX**



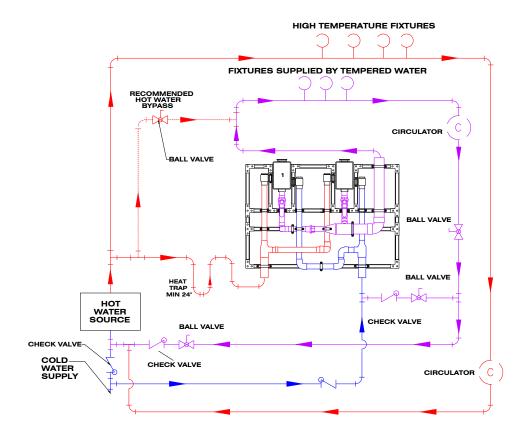


1360 Elmwood Avenue, Cranston, RI 02910 USA Phone: 401.461.1200 Fax: 401.941.5310

Email: <a href="mailto:info@leonardvalve.com">info@leonardvalve.com</a>
Web Site: <a href="mailto:http://www.leonardvalve.com">http://www.leonardvalve.com</a>

## MODEL NV-200-LF-2PS RETURN PIPING METHOD W

\*Image not to scale\*



# **MODEL NV-200-LF**

**Single Valve Flow Capacity** 

MINIMUM	PRESSURE DROP										
FLOW (GPM)	5	10	15)	20	25	30	35	40	45	50	PSI
(l/min)	.3	.7	.97	1.4	1.7	2.1	2.4	2.8	3.1	3.4	BAR
0.25**	80	115	130	147	165	173	189	198	215	226	GPM
(.95)	303	435	492	556	625	655	715	750	814	856	l/min

NOTE: Flowrates will vary depending on existing field conditions. Leonard Valve Company always recommends using CASPAK® sizing software for proper valve sizing and model number applications.

\*Flow Chart MUST BE DOUBLED for 2 valve parallel assemblies\*



1360 Elmwood Avenue, Cranston, RI 02910 USA Phone: 401.461.1200 Fax: 401.941.5310

Email: <a href="mailto:info@leonardvalve.com">info@leonardvalve.com</a>
Web Site: <a href="mailto:http://www.leonardvalve.com">http://www.leonardvalve.com</a>

### **OPTIONS AND ACCESSORIES**

\*ANY OPTION CHOSEN WILL ALTER PRICING – CONTACT LEONARD VALVE COMPANY FACTORY\*

\_\_\_RDU Remote Display Unit \_\_\_SCO Solenoid Control Option \_\_BPS Backup Power Supply Unit



#### \_\_RDU - Remote Display Unit

- Activated when Nucleus relay switch is in alarm mode
- Alarm Delay Module with yellow, red, green LED indicators
- UL listed 100-240VAC power supply with 10' cord
- Unit includes 9V NiMH rechargeable battery back up
- User selectable timer
- VELCRO mounting strips provided
- Recommended maximum distance from controller to RDU is 500'



### \_SCO - Solenoid Control Option

- For use with Nucleus relay switch
- Galvanized box with dimensions 6" Wide x 6" High x 4" Deep
- Solid state relay and terminal strip mounted and wired
- UL listed 100-240VAC power supply with 10' cord
- For either normally open or normally closed operation
- For use with 24-240 VAC solenoids only



#### \_\_BPS – Backup Power Supply

 Uninterruptable Power Supply with up to 2 hours run time in case of primary power loss

#### \*ANY OPTION CHOSEN WILL ALTER PRICING – CONTACT LEONARD VALVE COMPANY FACTORY\*

Note: Leonard Valve Company reserves the right of product, or design modifications without notice or obligation.



1360 Elmwood Avenue, Cranston, RI 02910 USA Phone: 401.461.1200 Fax: 401.941.5310

Email: <a href="mailto:info@leonardvalve.com">info@leonardvalve.com</a>
Web Site: <a href="mailto:http://www.leonardvalve.com">http://www.leonardvalve.com</a>